The Annual Quality Assurance Report (AQAR) of the IQAC

All NAAC accredited institutions will submit an annual self-reviewed progress report to NAAC, through its IQAC. The report is to detail the tangible results achieved in key areas, specifically identified by the institutional IQAC at the beginning of the academic year. The AQAR will detail the results of the perspective plan worked out by the IQAC. (*Note: The AQAR period would be the Academic Year. For example, July 1, 2012 to June 30, 2013*)

Part – A

	NABA BALLYGUNGE MAHAVIDYALAYA				
Name of the Institution					
2 Address Line 1	27E, BOSEPUKUR ROAD, KOLKATA- 700042				
Address Line 2					
City/Town	KOLKATA				
State	WEST BENGAL				
Pin Code	700042 nbmv2005@yahoo.co.in				
Institution e-mail address					
Contact Nos.	(033)2441-1710				
Name of the Head of the Institu	dr. SUKAMAL DATTA				
Tel. No. with STD Code:	(033) 2441-1710				
Mobile:	9038762380				

Nar	ne of the IQ	AC Co-ordin	nator:	DEBI PRAS	SAD LAHIRI		
Mo	bile:		[94324006	577		
IQ.	AC e-mail a	address:					
	NAAC Ex (For Exan This EC n	ecutive Com nple EC/32/A o. is availabl stitution's Ac	mittee No. &A/143 dat e in the righ	& Date: ted 3-5-200 tt corner- b	04.		
1.5	Website a	ddress:		www.nbn	nahavidyalaya.in		
	W	eb-link of th For ex. ht	-	ladykeane	college.edu.in/A	QAR2012-13	3.doc
1.6	Accredita	tion Details					
	S1. No.	Cycle	Grade	CGPA	Year of Accreditation	Validity Period	
	1	1 st Cycle	C*++		2007	5 years	
	2	2 nd Cycle	B ⁺		2016	5 years	
	3	3 rd Cycle					
	4	4 th Cycle					

1.7 Date of Establishment of IQAC : DD/MM/YYYY

1.8 AQAR for the year (for example 2010-11)

2017-2018

1 2	submitted to NAAC after the latest Assessment and DAR 2010-11submitted to NAAC on 12-10-2011)
i AQAR	(DD/MM/YYYY)4
i. AQAR	
	(DD/MM/YYY)
	(DD/MM/YYYY)
1.10 Institutional Status	
University Sta	te V Central Deemed Private
Affiliated College Yes	s V No
Constituent College Yes	s No V
Autonomous college of UGC Yes	s V No
Regulatory Agency approved Institution	on Yes No V
(eg. AICTE, BCI, MCI, PCI, NCI)	
Type of Institution Co-education	✓ Men Women
Urban	√ Rural Tribal
Financial Status Grant-in-aid	\bigvee UGC 2(f) \bigvee UGC 12B \bigvee
Grant-in-aid + S	Self Financing \checkmark \checkmark Totally Self-financing
1.11 Type of Faculty/Programme	
Arts V Science	Commerce Law PEI (Phys Edu)
TEI (Edu) Engineering	Health Science Management
Others (Specify) .	
1.12 Name of the Affiliating University (f	<i>Cor the Colleges</i>)

1.13 Special status conferred by Central/ State Government-- UGC/CSIR/DST/DBT/ICMR etc

Autonomy by State/Central Govt. / University	N.A		
University with Potential for Excellence	N.A	UGC-CPE	N.A
DST Star Scheme	N.A	UGC-CE	N.A
UGC-Special Assistance Programme	N.A	DST-FIST	N.A
UGC-Innovative PG programmes	N.A	Any other (Specify)	N.A
UGC-COP Programmes	N.A		
2. IQAC Composition and Activiti	ies		
2.1 No. of Teachers	10		
2.2 No. of Administrative/Technical staff	1		
2.3 No. of students	1		
2.4 No. of Management representatives	1		
2.5 No. of Alumni	1		
2. 6 No. of any other stakeholder and community representatives	2		
2.7 No. of Employers/ Industrialists			
2.8 No. of other External Experts			
2.9 Total No. of members	16		
2.10 No. of IQAC meetings held 04		_	
2.11 No. of meetings with various stakeholders:	No. 3	Faculty	
Non-Teaching Staff Students	Alumni	Others	

2.12 Has IQAC received any funding from UGC during the year? Yes \square No \checkmark
If yes, mention the amount
2.13 Seminars and Conferences (only quality related)
(i) No. of Seminars/Conferences/ Workshops/Symposia organized by the IQAC NIL
Total Nos. International National State Institution Level
(ii) Themes
2.14 Significant Activities and contributions made by IQAC
Continuous Evaluation of students and finding out the real teaching gap by performance evaluation and self-appraisal

2.15 Plan of Action by IQAC/Outcome

The plan of action chalked out by the IQAC in the beginning of the year towards quality enhancement and the outcome achieved by the end of the year *

Plan of Action	Achievements
Extension of Career base teaching	MOU signed with NGO BISWA for
after acquitting the UG or PG	conducting NET Coaching, Coaching for
degree	competitive exam, WEBEL for computer
	literacy programme.

* Attach the Academic Calendar of the year as Annexure.

2.16 Whether the AQAR was placed in statutory body

er the AQAR wa	as placed in statutory body	Yes 🗸 No
Management	v Syndicate	Any other body
	ls of the action taken	

Criterion – I

I. Curricular Aspects

Level of the Programme	Number of existing Programmes	Number of programmes added during the year	Number of self-financing programmes	Number of value added / Career Oriented programmes
PhD				
PG	2		2	
UG				
PG Diploma				
Advanced Diploma				
Diploma				
Certificate				
Others	3			3
Total	5		2	3
Interdisciplinary				
Innovative				

1.1 Details about Academic Programmes

1.2 (i) Flexibility of the Curriculum: CBCS/Core/Elective option / Open options (ii) Pattern of programmes:

Pattern	Number of programmes
Semester	6
Trimester	
Annual	

1.3 Feedback from stakeholders* (On all aspects)	Alumni		Parents	V	Employers	Stud	lents	٧]
Mode of feedback :	Online	٧	Manual	٧	Co-operating	g schools (for PE	ED [

*Please provide an analysis of the feedback in the Annexure

1.4 Whether there is any revision/update of regulation or syllabi, if yes, mention their salient aspects.

NO

1.5 Any new Department/Centre introduced during the year. If yes, give details.

NO

Criterion – II

2. Teaching, Learning and Evaluation

2.1 Total No. of	Total	Asst. Professors	Associate Professors	Professors	Others
permanent faculty	21	13	07	0	01

06

2.2 No. of permanent faculty with Ph.D.

2.3 No. of Faculty Positions Recruited (R) and Vacant (V)	Asst. Professors		Associate Professors		Professors		Others		Total	
during the year	R	V	R	V	R	V	R	V	R	V

2.4 No. of Guest and Visiting faculty and Temporary faculty 17

18

2.5 Faculty participation in conferences and symposia:

No. of Faculty	International level	National level	State level
Attended		28	
Presented papers		08	
Resource Persons			

2.6 Innovative processes adopted by the institution in Teaching and Learning:

Technology based teaching with continuous evaluation and Variance analysis between topic taught and topic assigned.

2.7 Total No. of actual teaching days during this academic year

245

- 2.8 Examination/ Evaluation Reforms initiated by the Institution (for example: Open Book Examination, Bar Coding, Double Valuation, Photocopy, Online Multiple Choice Questions)
- 2.9 No. of faculty members involved in curriculum restructuring/revision/syllabus development as member of Board of Study/Faculty/Curriculum Development workshop
- 2.10 Average percentage of attendance of students

65%

2.11 Course/Programme wise

distribution of pass percentage :

Title of the Programme	Total no. of students		Div	ision		
	appeared	Distinction %	I %	II %	III %	Pass %
B.Com (H)	40			13	4	
B.Com.(G)	87			1	6	
B.A. (H)	22			13	2	
B.A.(G)	45				16	

2.12 How does IQAC Contribute/Monitor/Evaluate the Teaching & Learning processes :

IQAC is evaluating the variance in Teaching course allotted and class taken by the concerned teachers in related subject and continuous re-evaluation of the weakness or adverse variance.

2.13 Initiatives undertaken towards faculty development

Faculty / Staff Development Programmes	Number of faculty benefitted
Refresher courses	2
UGC – Faculty Improvement Programme	NIL
HRD programmes	
Orientation programmes	2
Faculty exchange programme	10
Staff training conducted by the university	
Staff training conducted by other institutions	5
Summer / Winter schools, Workshops, etc.	
Others	

2.14 Details of Administrative and Technical staff

Category	Number of Permanent Employees	Number of Vacant Positions	Number of permanent positions filled during the Year	Number of positions filled temporarily
Administrative Staff	12	3	NIL	2
Technical Staff	2	NIL	NIL	NIL

Criterion – III

3. Research, Consultancy and Extension

3.1 Initiatives of the IQAC in Sensitizing/Promoting Research Climate in the institution

The college IQAC making necessary connection with different research orientation with collaboration institution engaged in development of Higher Education.

3.2 Details regarding major projects : NIL

	Completed	Ongoing	Sanctioned	Submitted
Number				
Outlay in Rs. Lakhs				

3.3 Details regarding minor projects : NIL

	Completed	Ongoing	Sanctioned	Submitted
Number				
Outlay in Rs. Lakhs				

3.4 Details on research publications

	International	National	Others
Peer Review Journals			
Non-Peer Review Journals			
e-Journals			
Conference proceedings			

3.5 Details on Impact factor of publications:

Range N	I.A Average	h-index	Nos. in SCOPUS	
---------	-------------	---------	----------------	--

3.6 Research funds sanctioned and received from various funding agencies, industry and other organisations

Duration Year	Name of the funding Agency	Total grant sanctioned	Received

3.7 No. of books published i) W	/ith ISBN No.	32 C	hapters in I	Edited Bo	ooks 06	
ii) W 3.8 No. of University Departmen UGC	-			ST-FIST	Г	
DPE				3T Schen	ne/funds	
3.9 For colleges Autor INSP		CPE CE		3T Star S	cheme (specify)	
3.10 Revenue generated through	consultancy	NIL				
3.11 No. of conferences	Level	International	National	State	University	College
	Number					
organized by the Institution	Sponsoring agencies					
3.12 No. of faculty served as exp	erts, chairperson	as or resource p	ersons	1		
3.13 No. of collaborations	Internatio	nal Na	tional		Any other	
3.14 No. of linkages created duri	ng this year	3			L	
3.15 Total budget for research for	r current year in	lakhs : NIL				
From Funding agency	From	Management of	f University	/College		
Total						
3.16 No. of patents received this	year Type	of Patent		Nur	nber	
	National	A	Applied			
		C	Branted			
	Internati		Applied Granted			
	Comme	rcialised	Applied			
		(Branted			

3.17 No. of research awards/ recognitions received by faculty and research fellows Of the institute in the year

·	Total	International	National	State	University	Dist	College

3.18 No. of faculty from the Institution 1
and students registered under them 2
3.19 No. of Ph.D. awarded by faculty from the Institution NIL
3.20 No. of Research scholars receiving the Fellowships (Newly enrolled + existing ones)
JRF SRF Project Fellows Any other
3.21 No. of students Participated in NSS events:
University level 10 State level
National level 10 International level
3.22 No. of students participated in NCC events:
University level NIL State level NIL
National level International level
3.23 No. of Awards won in NSS:
University level 1 State level 1
National level International level
3.24 No. of Awards won in NCC:
University level State level
National level International level
3.25 No. of Extension activities organized
University forum College forum
NCC NSS Any other

3.26 Major Activities during the year in the sphere of extension activities and Institutional Social Responsibility

- Training for E-learning and use of e-library
- College is taking initiatives for the sufferers / victims due to natural calamities in different part of India.

Criterion – IV

4. Infrastructure and Learning Resources

4.1 Details of increase in infrastructure facilities:

Facilities	Existing	Newly created	Source of Fund	Total
Campus area	29800	0	0	29800
	SQ.FT.			SQ.FT.
Class rooms	16	0		15
Laboratories	1			1
Seminar Halls	1	-		1
No. of important equipments purchased $(\geq 1-0 \text{ lakh})$ during the current year.		189112		189112
Value of the equipment purchased during the year (Rs. in Lakhs)				
Others		41550		41550

4.2 Computerization of administration and library

Fully Computerized.	

4.3 Library services:

	Exis	Existing		added	Total	
	No.	Value	No.	Value	No.	Value
Text Books	10000	2386258	580	138403	10580	2524661
Reference Books	269	43849	4	1440	273	45289
e-Books	135000	5750		7250	135000	13000
Journals	03	5600			03	5600
e-Journals	6000	5750		7500	6000	13250
Digital Database						
CD & Video						
Others (specify)						

4.4 Technology up gradation (overall)

	Total Computers	Computer Labs	Internet	Browsing Centres	Computer Centres	Office	Depart- ments	Others
Existing	40	1	02	40	NIL	03	09	
Added								
Total	40	1	02	40	NIL	03	09	

4.5 Computer, Internet access, training to teachers and students and any other programme for technology upgradation (Networking, e-Governance etc.)

College provide internet facilities to the teachers ,NTS & students

4.6 Amount spent on maintenance in lakhs :

i) ICT	0.50
ii) Campus Infrastructure and facilities	NIL
iii) Equipments	2.05
iv) Others	0.41
Total :	2.96

Criterion – V

5. Student Support and Progression

5.1 Contribution of IQAC in enhancing awareness about Student Support Services

Students are involved in different social development programmes through 2 NSS Unit.

5.2 Efforts made by the institution for tracking the progression

Continuous evaluation, interaction in class, PTM at regular intervals.

5.3 (a) Total Number of students

(b) No. of students outside the state

(c) No. of international students

UG	PG	Ph. D.	Others
910	185	NIL	NIL
	NIL		
	NIL		

%

52

	No	%		No
Men	529	48	Women	566

Last Year				This Year							
General	SC	ST	OBC	Physically Challenged	Total	General	SC	ST	OBC	Physically Challenged	Total
854	202	4	21	1	1082	914	148	1	31	1	1095

Demand ratio 1:1 Dropout % 5.8

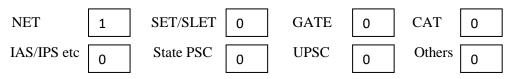
5.4 Details of student support mechanism for coaching for competitive examinations (If any)

MOU is signed with NGO and Institution engaged in competitive exam coaching and career development.

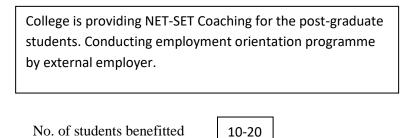
No. of students beneficiaries

30

5.5 No. of students qualified in these examinations



5.6 Details of student counselling and career guidance



5.7 Details of campus placement


	Off Campus		
Number of Organizations Visited	Number of Students Participated	Number of Students Placed	Number of Students Placed
NIL	NIL	NIL	NIL

5.8 Details of gender sensitization programmes

College organized gender sensitization programmes on regular interval
for awareness of the students and to reduce the insecurity feelings
among the girls students.

5.9 Students Activities

5.9.1 No. of students participated in Sports, Games and other events



5.10 Scholarships and Financial Support

	Number of students	Amount
Financial support from institution	NIL	NIL
Financial support from government	83	4,27,938/-
Financial support from other sources	05	18000/-
Number of students who received International/ National recognitions	NIL	NIL

5.11 Student organised / initiatives	3				
Fairs : State/ University level	0	National level	0	International level	0
Exhibition: State/ University level	0	National level	0	International level	0
5.12 No. of social initiatives under	rtaken by	the students	2		

5.13 Major grievances of students (if any) redressed: Increasing the number of books in Library.

Criterion – VI

- 11

6. Governance, Leadership and Management

6.1 State the Vision and Mission of the institution

1 /

- To provide the students with best possible education and quality teaching.
- To develop social awareness conducive to responsible citizen.
- To help poor students and the students of backward classes in different ways.
- To provide Merit-Cum-Means Scholarship through a BGO BISWA.
- To extend opportunities in the areas of job oriented programmes.
- To motivate the students in extra-curricular activities.
- To infuse into the students a sense of discipline and co-operation in life.
- To build up all-round personality.
- To ensure a healthy teacher-student relationship within the institution.
- To create a wider platform of acquiring knowledge beyond the syllabus.
- To create employment opportunities for the outgoing students through recruitment cell of the Institution.
- To create job opportunities by interaction with expert of Industries, trade and commerce.

6.2 Does the Institution has a management Information System

NO

6.3 Quality improvement strategies adopted by the institution for each of the following:

6.3.1 Curriculum Development

N.A.

6.3.2 Teaching and Learning

Beyond chalk and talk e-learning through Smart classes and Virtual classes.

6.3.3 Examination and Evaluation

Follows the guidelines as per the regulation formed by the parent University C.U.

6.3.4 Research and Development

Teachers are engaged in Ph.D work and presenting Research Papers in National Conference and Seminars.

6.3.5 Library, ICT and physical infrastructure / instrumentation

Library is resourced with modern books with research orientation ICT enabled coaching methodology is adopted and the teachers regular use electronic instruments for upliftment of teaching quality.

6.3.6 Human Resource Management

Human resource of the college is organised and managed by the group of expert and raising the facilities for development of man power planning.

6.3.7 Faculty and Staff recruitment

NIL

6.3.8 Industry Interaction / Collaboration

NIL

6.3.9 Admission of Students

As per University norms though counselling after online form submission in UG and P.G.

6.4 Welfare schemes for

Teaching	NIL
Non-teaching	NIL
Students	01

6.5 Total corpus fund generated

10 lakhs (aprox.)

Audit Type	External		Internal	
	Yes/No	Agency	Yes/No	Authority
Academic	NO		NO	
Administrative	NO		NO	

6.7 Whether Academic and Administrative Audit (AAA) has been done?

6.8 Does the University/ Autonomous College declares results within 30 days?

For UG Programmes	Yes No NO
For PG Programmes	Yes No NO

6.9 What efforts are made by the University/ Autonomous College for Examination Reforms?

CBCS and pattern am question specially in the field of Commerce.

6.10 What efforts are made by the University to promote autonomy in the affiliated/constituent colleges?



6.11 Activities and support from the Alumni Association

Not anything remarkable.

6.12 Activities and support from the Parent – Teacher Association

Not formed but Parent-Teaches-Students meeting regularly held for the development of teaching.

6.13 Development programmes for support staff

Career oriented technology based programme.

6.14 Initiatives taken by the institution to make the campus eco-friendly

No Plastic Zone, No Smoking Zone, Awareness for Green Zone.

Criterion – VII

7. Innovations and Best Practices

7.1 Innovations introduced during this academic year which have created a positive impact on the functioning of the institution. Give details.

NIL

7.2 Provide the Action Taken Report (ATR) based on the plan of action decided upon at the beginning of the year

The initiative is taken in the last IQAC meeting. Initiative will be taken from the academic year 2018-19.

7.3 Give two Best Practices of the institution (please see the format in the NAAC Self-study Manuals)

1. Career Counselling programme in collaboration with Professional experts.

2. Establishment of NET/SET Coaching for development of Higher Education.

*Provide the details in annexure (annexure need to be numbered as i, ii,iii)

7.4 Contribution to environmental awareness / protection

	Postering, No smoking Zone, No Plastic Zon among neighbour to raise environmental av programme			
7.5 W	Whether environmental audit was conducted?	Yes	No	

7.6 Any other relevant information the institution wishes to add. (for example SWOT Analysis)

Locational advantage. Very strong academic staff, conducting seminar lectures in current relevant topic by the expert professionals in Academic and professional education field.

8. Plans of institution for next year

1. To create employment oriented training for the students of the college and neighboring colleges and locality.

2. To increase the awareness among the students for up liftmen of Higher Education and creating employment in Higher Education sector.

3. Build up strategy for creating Entrepreneurship development programme in SME sectors.

4. Project oriented training.

Name	
Name	

Name _____

Signature of the Coordinator, IQAC

Signature of the Chairperson, IQAC
